Hydraulic attachment tools

Demolition, waste management and earth-moving.





Product overview

Meet our Hydraulic Attachment Tools. Built with technology that makes them light, compact and more powerful than ever.















ER & ERC 110-7,000 kg



Options for ER & ERC - e.g. Water spraying system



Cutting Wheels



ER-L 250-1,800 kg



Drum **Cutters**

pages 14-25



Demolition



Earth-moving



Recycling



280-1,900 kg



LPHB-M 31 kg



Auger Drive Units

pages 26-27



HC 160–1,400 kg



Hydraulic Compactors

pages 28-29



320-7,400 kg



Concrete Busters

pages 30-31



1,550–7,100 kg



Combi Cutters

pages 32-33



1,820-2,990 kg



Demolition Pulverizers

pages 34-35



1,770–4,550 kg





Bulk Pulverizers

pages 36-37



85-5,700 kg





Multi Grapples

pages 38-39



SC 380-9,060 kg





Steel Cutters

pages 40-41



HM 1,550-2,000 kg



Hydro Magnets

pages 42-43




BC 2,250–6,050 kg



Bucket Crushers

pages 44-45



BS 1,710–2,450 kg



Bucket Screener

pages 46-47







HATCON™. A new level of control.

HATCON™ (Hydraulic Attachment Tools Connectivity) enables next level fleet management by monitoring operating hours, location and service intervals of your tools. By logging in to My Epiroc, on either your computer or phone, you'll have access to all your data and get notifications when it's time for service.

HATCON™ is available factory mounted or as a retrofit kit for hydraulic attachment tools.

The data from HATCON™ provides a new level of control. Making sure the utilization is evenly distributed, optimizing transport and increasing uptime with pre-planned service stops has never been easier. With connected tools, efficiency and ultimately profitability will increase. The GPS-function is also a good contribution to your anti-theft system.

Epiroc is constantly striving towards giving you the solutions you need to succeed today and the technology to lead tomorrow. By adding HATCON to our offer we want to strengthen your business and help you protect your investment.



Visit www.epiroc.com/hatcon



or www.my.epiroc.com for more information.





A solid choice

Solid Body Breakers are perfect for demolishing light concrete structures and asphalt pavements, both outdoors and indoors, performing earthworks, scaling in underground operations, and cleaning ladles and converters in foundries.

Energy recovery automatically utilizes the piston recoil energy to reduce vibration levels with the simultaneous increase of performance.

Maintenance-free high-pressure accumulator with a **patented diaphragm support** delivers consistent performance and high reliability.

The optional automatic lubrication systems **ContiLube® II micro** (SB 52–552) and **ContiLube® II** (SB 702–1102) optimize the lubrication procedure and reduce maintenance and standstills to a minimum.



			ı	ı		ı	1	1	T.	
SB range		SB 52	SB 102	SB 152	SB 202	SB 302	SB 452	SB 552	SB 702	SB 1102
Carrier weight class ¹	t	0.7–1.1	1.1-3	1.9-4.5	2.5-6	4.5-9	6.5-13	9-15	10-17	13-24
Service weight ²	kg	55	90	140	200	300	440	520	720	1,060
Tool diameter	mm	40	45	50	65	80	95	100	105	120
Max. hydraulic input power	kW	7	9	11	17	20	25	29	34	40
Oil flow rate	l/min	12-27	16-35	25-45	35-65	50-80	55-100	65-115	80-120	100-135
Operating pressure	bar	100-150	100-150	100-150	100-150	100-150	100-150	100-150	120-170	130-180
Impact rate	bpm	750-1,700	750-2,300	850-1,900	850-1,800	600-1,400	550-1,250	650-1,150	600-1,050	550-850
Sound power level guaranteed ³	dB(A)	117	115	114	118	119	122	126	122	123
A	mm	444	571	686	727	807	849	919	1,012	1,166
В	mm	255	265	280	330	400	470	495	520	610

Weights apply to standard carriers only. Any variances must be agreed with Epiroc and/or the carrier manufacturer prior to attachment.
 Attachment with standard adapter, screw kit plus working tool.
 EN ISO 3744 in accordance with directive 2000/14/EC. Full details of measurement are available in the Safety and Operating instruction of the product. It can be found on www.epiroc.com/docmine.



The slim and compact design makes the SB range perfect for working in confined spaces such as inside buildings, along walls or in narrow trenches.







Good vibes only

The Medium Breakers are ideal for concrete and asphalt demolition work, secondary rock breaking and primary rock excavation on construction sites.

The automatic lubrication system **ContiLube® II** optimizes the lubrication procedure and reduces maintenance and standstills to a minimum.

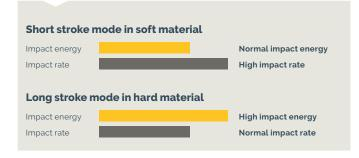
The **VibroSilenced Plus** concept with non-metallic suspension of percussion mechanism in the fully-sealed box reduces noise and vibration levels.

Energy recovery automatically utilizes the piston recoil energy to reduce vibration levels and improve performance.

The optional active two-stage sealing system **DustProtector II** extends the service life of components and lowers grease consumption.

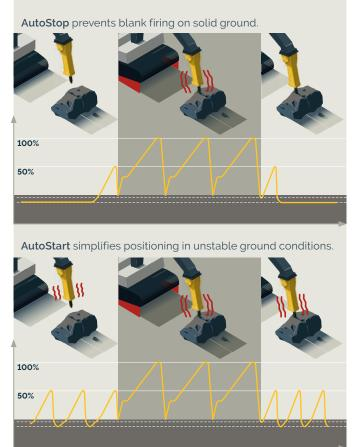


The piston stroke length system **AutoControl** automatically adjusts the output balance during operation thus optimizing performance.



The patented **StartSelect** system enables the operator to adjust the start-up & shutdown behaviour depending on ground conditions.







The Medium Breakers are made for a variety of applications, combining efficiency with high performance.

MB range		MB 750	MB 1000	MB 1200	MB 1500	MB 1650
Carrier weight class ¹	t	10-17	12-21	15-26	17–29	19-32
Service weight ²	kg	750	1,000	1,200	1,500	1,650
Tool diameter	mm	100	110	120	135	140
Max. hydraulic input power	kW	34	39	42	46	51
Oil flow rate	l/min	80-120	85-130	100-140	120-155	130-170
Operating pressure	bar	140-170	160-180	160-180	160-180	160-180
Impact rate	bpm	370-840	350-750	340-680	330-680	320-640
Sound power level guaranteed ³	dB(A)	117	120	120	123	121
Standard version						
A	mm	1,320	1,458	1,494	1,550	1,573
В	mm	510	570	600	635	670
DustProtector II version						
A	mm	1,400	1,548	1,580	1,630	1,673
В	mm	430	480	515	555	570



- 1 Weights apply to standard carriers only. Any variances must be agreed with Epiroc and/or the carrier manufacturer prior to attachment.
- Attachment with standard adapter, screw kit plus working tool
 EN ISO 3744 in accordance with directive 2000/14/EC

A breakthrough performance

Our Heavy Breakers are highly adapted for primary blast-free rock excavation and secondary rock breaking on construction sites and in quarries, surface and underground mines as well as primary demolition of massive reinforced concrete structures.

The automatic lubrication system **ContiLube**® **II** optimizes the lubrication procedure and reduces maintenance and standstills to a minimum.

Energy recovery automatically utilizes the piston recoil energy to reduce vibration levels and improve performance.

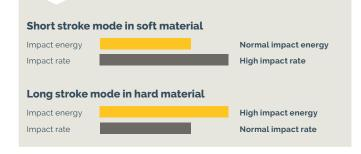
The **VibroSilenced Plus** concept with non-metallic suspension of percussion mechanism in the fully-sealed box reduces noise and vibration levels.

The optional active two-stage sealing system **DustProtector II** extends the service life of components and lowers grease consumption.

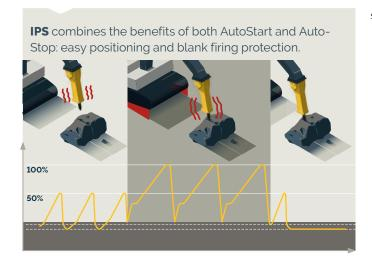


The built-in pressure cut-off valve **PowerAdapt** prevents overloading.

The piston stroke length system **AutoControl** automatically adjusts the output balance during operation thus optimizing performance.



The patented **Intelligent Protection System** (IPS) automatically adjusts the start-up & shutdown behaviour during operation combining easy positioning with maximum blank firing protection.







The robust design and high durability make the Heavy Breakers suitable for the toughest jobs.



HB range		HB 2000	HB 2500	HB 3100	HB 3600	HB 4100	HB 4700	HB 5800	HB 7000	НВ 10000
Carrier weight class ¹	t	22-38	27-46	32-52	35-63	40-70	45-80	58-100	70-120	85-140
Service weight ²	kg	2,000	2,500	3,100	3,600	4,100	4,700	5,800	7,000	10,000
Tool diameter	mm	145	155	165	170	180	190	200	210	240
Max. hydraulic input power	kW	57	66	81	90	96	108	117	135	159
Oil flow rate	l/min	150-190	170-220	210-270	240-300	250-320	260-360	310-390	360-450	450-530
Operating pressure	bar	160-180	160-180	160-180	160-180	160-180	160-180	160-180	160-180	160-180
Impact rate	bpm	300-625	280-580	280-560	280-560	280-550	280-540	280-480	280-450	250-380
Sound power level guaranteed 3	dB(A)	120	121	120	123	124	126	121	121	123
Standard version										
A	mm	1,861	2,042	2,209	2,274	2,359	2,454	2,580	2,855	-
В	mm	635	640	675	700	750	790	815	835	-
DustProtector II version										
A	mm	1,926	2,087	2,254	2,318	2,404	2,509	2,635	2,905	3,142
В	mm	570	600	630	650	705	730	760	785	800

- $^{1} \ \ Weights apply to standard carriers only. Any variances must be agreed with Epiroc and/or the carrier manufacturer prior to attachment.$
- $^{\rm 2}\,$ Attachment with standard adapter, screw kit plus working tool
- ³ EN ISO 3744 in accordance with directive 2000/14/EC

Think

Revolution may come in many forms. This one is shaped like a "V".

Why? It's simply more effective, and gentler on the carrier, the economy, and the environment.

How would you feel about digging a trench without having to go side-to-side to make it even? And save time, money, the environment and your carrier while doing so? Sounds too good to be true. Not with the new V Cutter.

The reliability, robustness and ease of use of our drum cutters have been taken to a new level. Placing the drums in a V-shape enables a cut with a flat base – no material is left untouched between the drums. This means you can dig a more accurate trench much faster. You work this drum cutter like you would a bucket, just go straight. No more zig-zag. The energy and time savings are substantial. It' easier to operate and friendlier for the carrier. In the long run, taking reduced downtime and maintenance into account, it's also a very good investment.

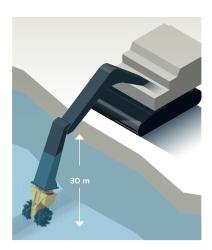


Simplicity prevails

Some product features can be complicated to explain, this is not the case with the V Cutter. Here, the benefits are visible to the naked eye. A seemingly simple solution with an extraordinary leverage.

Your Benefits

- ① Up to 40% energy savings
- Ho more side-to-side movement when trenching
- Easy handling
- Minimum wear on carrier
- Lower environmental impact
- Work under water



Can be used up to 30 meters underwater without additional installation or modification.





Shape matters

There is a brand-new way to work with rock or concrete wall and surface profiling, trenching, soft rock and frozen soil excavation and demolition. Experience the V-shaped drum cutter revolution.



16







Pro bracket - rigid bracket, flexible use


The rigid intermediate bracket offers superior protection for the customer investment with the usual performance. The hydraulic hoses are fed out to the back, in the center of the extension arm, where they are subjected to less mechanical strain and are therefore better protected during work with minimal visual contact with the drum cutter.

Large variety of cutting heads for various applications available

360° endless hydraulic rotation allows optimal positioning and precise handling

Mechanical 360 rotatable bracket with central fixing bolt for easy positioning of drum cutter







V Cutter		VC 1400-1	VC 1400-2	VC 1400-3	VC 2000-0X	VC 2000-1X	VC 2000-2X	VC 2000-3X
Carrier weight class ¹	t	15-25	15-25	15-25	20-40	20-40	20-40	20-40
Service weight ²	kg	1,400	1,400	1,400	2,000	2,000	2,000	2,000
Weight without adapter ³	kg	1,200	1,200	1,200	1,700	1,700	1,700	1,700
Nominal power	kW	80	80	80	120	120	120	120
A	mm	1,260	1,260	1,260	1,470	1,470	1,470	1,470
В	mm	920	920	920	1,020	1,020	1,020	1,020
С	mm	585	585	585	720	720	720	720
Oil flow rate idling, max.	l/min	200	200	200	320	320	320	320
Oil flow rate, recommended at 200 bar	l/min	120	150	170	205	240	260	300
Operating pressure, max.	bar	350	350	350	350	350	350	350
Rotational speed, recommended	rpm	80	80	80	75	75	75	75
Pick speed	m/s	2.4	2.4	2.4	2.8	2.8	2.8	2.8
Number of picks	pcs	60	60	60	60	60	60	60
Pick shaft diameter	mm	30	30	30	30	30	30	30
Maximum cutting force at 350 bar	kN	28.4	35.6	39	43.3	48.6	54.2	65
Maximum torque at 350 bar	kNm	8.3	10.4	11.4	15.6	17.5	19.5	23.4
Maximum rock hardness	Мра	60	60	60	80	80	80	80
Gear oil volume	l	30.0	30.0	30.0	48.0	48.0	48.0	48.0
Oil volume hydraulic motor	l	2.0	2.0	2.0	5.0	5.0	5.0	5.0
Hydraulic connections (Drum cutter)								
Pressure/tank line		M 42x2	M 42x2	M 42x2	M 42x2	M 42x2	M 42x2	M 42x2
Leakage oil line		M 30x2	M 30x2	M 30x2	M 30x2	M 30x2	M 30x2	M 30x2
Hose lines (inside diameter)								
Pressure/tank line	mm	19	19	19	25	25	25	25
Leakage oil line	mm	19	19	19	19	19	19	19

- 1 Weight applies to standard carriers only. Any variations must be agreed with Anbaufräsen PC GmbH and/or the carrier manufacturer.
- ² Drum cutter including adapter plate of medium size Please note that the working weight can be considerably higher, depending on the adapter plate.
- ³ Drum cutter including rotatable upper part. Accessory parts such as the adapter plate are not included.

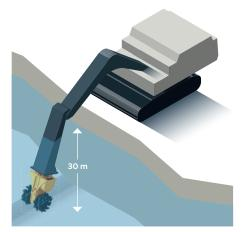
Working side by side

Transverse Drum Cutters are an excellent choice for rock or concrete wall and surface profiling, trenching, soft rock and frozen soil excavation and demolition.

Extremely **robust spur gears** for optimum energy transmission and reliability

8

QuickSnap retaining system (ER 600–3000) for quick and easy pick changing



Can be used up to 30 meters underwater without additional installation or modification.

Large variety of cutting heads for various applications available

Robust housing design with HARDOX wear protection for higher uptime

ER range		ER 40X	ER 50X	ER 50	ER 100X	ER 100	ER 250X	ER 250	ER 600
Carrier weight class ¹	t	0.6-2	1-3	1-3	3-8	3-8	8-15	8-15	10-18
Service weight ²	kg	110	170	200	330	350	520	570	900
Product weight	kg	90	130	160	290	310	450	500	820
Nominal power	kW	13	18	18	30	30	45	45	65
A	mm	495	610	615	805	805	940	965	1,130
В	mm	400	400	500	500	610	600	685	795
С	mm	225	225	240	370	370	400	450	575
Rotational speed	rpm	130	150	150	115	115	90	90	80
Optimum oil flow ³	l/min	17-22	25-38	25-38	52-62	41-62	60-85	60-85	120-150
Max. torque ⁴	kNm	0.96	1.42	1.42	3.0	3.0	5.2	5.2	10.1
Max. cutting force ⁴	kN	8.53	12.62	11.85	16.2	16.2	26.0	23.2	35.1
Pick shaft diameter	mm	11.4	11.4	16	20	20	20	22	25
Number of picks	pcs	40	40	56	44	64	44	44	48
Max. oil flow ⁵	l/min	40	60	60	90	90	100	100	170
Max. operating pressure	bar	350	350	350	350	350	350	350	350


 $^{^{1}\,}$ Weights apply to standard carriers only. Any variances must be agreed with Epiroc and/or the carrier manufacturer prior to attachment.

² Attachment with standard picks & average-sized adapter plate ³ Various motor variants available per model ⁴ at 350 bar ⁵ at 10 bar



Mechnical 360° rotatable bracket (ER 50-3000) with central fixing bolt for easy positioning of drum cutter

Adoptable high torque **gear** motor for higher productivity and motor lifetime






High load resistant output shaft bearing system with lubrication-free slide ring seal system

Pick sleeves (ER 650-5500) are replaceable









ER range		ER 650	ER 1500X	ER 1500XL	ER 1700	ER 2000X	ER 2000	ER 3000	ER 4000	ER 5500
Carrier weight class ¹	t	15-28	20-40	20-40	30-50	35-55	35-55	50-70	55-75	70-125
Service weight ²	kg	1,200	2,000	2,100	2,450	2,700	2,900	4,000	5,500	7,000
Product weight	kg	1,000	1,750	1,850	2,200	2,400	2,600	3,500	4,800	6,000
Nominal power	kW	80	120	120	120	160	160	200	280	400
A	mm	1,250	1,425	1,425	1,425	1,600	1,600	1,650	1,874	1,970
В	mm	800	880	1,000	1,040	1,050	1,250	1,330	1,300	1,600
С	mm	585	720	720	720	720	720	805	900	920
Rotational speed	rpm	80	75	75	72	65	65	53	50	48
Optimum oil flow ³	l/min	140-190	205-300	205-300	290-360	300-390	300-390	350-450	500-750	700-950
Max. torque ⁴	kNm	12.4	23.4	23.4	27.9	31.5	31.5	46.8	46.8	111.5
Max. cutting force 4	kN	43.4	65.0	65.0	77.5	87.5	87.5	116.3	116.3	242.4
Pick shaft diameter	mm	30	30	30	30	30	30	30/38	38	38
Number of picks	pcs	44	44	48	56	56	56	64	78	68
Max. oil flow ⁵	l/min	210	320	320	360	410	410	500	800	1,000
Max. operating pressure	bar	350	350	350	350	350	350	350	350	350

Weights apply to standard carriers only. Any variances must be agreed with Epiroc and/or the carrier manufacturer prior to attachment.
 Attachment with standard picks & average-sized adapter plate
 Various motor variants available per model
 at 10 bar
 at 10 bar

Cutting the competition

The integrated hydraulic rotation for our Drum Cutters allows for even more productive, precise and accurate work in challenging tasks.

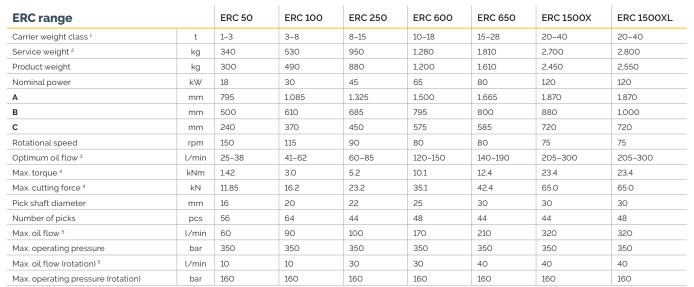
Extremely **robust spur gears** for optimum energy transmission and reliability



QuickSnap retaining system (ERC 600–3000) for quick and easy pick changing

High load resistant output shaft bearing system with lubrication-free slide ring seal system

Large variety of cutting heads for various applications available



¹ Weights apply to standard carriers only. Any variances must be agreed with Epiroc and/or the carrier manufacturer prior to attachment

² Attachment with standard picks & average-sized adapter plate ³ Various motor variants available per model ⁴ at 350 bar ⁵ at 10 bar



360° endless **hydraulic** rotation allows optimal positioning and precise handling

 ${\it Adoptable\ high\ torque\ {\it gear}}$ **motor** for higher productivity and motor lifetime










ERC range		ERC 1700	ERC 2000	ERC 3000
Carrier weight class ¹	t	30-50	35-55	50-70
Service weight ²	kg	3,240	3,600	5,700
Product weight	kg	2,990	3,300	5,200
Nominal power	kW	120	160	200
A	mm	1,875	1,990	2,220
В	mm	1,040	1,250	1,330
С	mm	720	720	805
Rotational speed	rpm	72	65	53
Optimum oil flow ³	l/min	290-360	300-390	350-450
Max. torque ⁴	kNm	27.9	31.5	46.8
Max. cutting force ⁴	kN	77.5	87.5	116.3
Pick shaft diameter	mm	30	30	30/38
Number of picks	pcs	56	56	64
Max. oil flow ⁵	l/min	400	410	500
Max. operating pressure	bar	350	350	350
Max. oil flow (rotation) ⁵	l/min	40	40	60
Max. operating pressure (rotation)	bar	160	160	160

 $^{^{1}}$ Weights apply to standard carriers only. Any variances must be agreed with Epiroc and/or the carrier manufacturer prior to attachment. ² Attachment with standard picks & average-sized adapter plate ³ Various motor variants available per model. ⁴ at 350 bar. ⁵ at 10 bar.





One machine – various applications

Pro bracket - rigid bracket, flexible use

The rigid intermediate bracket offers guaranteed protection for the customer investment with the usual performance. The hydraulic hoses are fed out to the back, in the centre of the extension arm protection, are subjected to less mechanical strain and are therefore better protected during work with minimal visual contact with the drum cutter in particular. Available for ER 650 – ER 2000.



HATCON™ -A new level of control

HATCON™ enables next level fleet management by monitoring operating hours, location and service intervals of your tools. Available for ER 100 – ER 5500¹.

Breathe deeply with our dust extraction systems

Water spraying system

The solution is to spray water directly onto the cutting head area so the water is applied at the actual location itself.

Available for ER 40-ER 5500¹.



Dust suction hood

For indoor use where water spraying is not possible, we also offer small drum cutter models with a dust suction hood for dry dust collection.

Available for ER 40 – ER 1001.





ER without drums

Our drum cutter allows high flexibility on site by changing just the cutting heads for different applications.

We also offer special solutions for extraordinary applications:

- Underwater Kits for applications up to 2,000 m depth
- Arctic Kits for extreme low temperatures up to -50° C
- High temperature kits for working in hot environment such as in steel factories



Standard cutting head


The standard cutting head covers the most common applications.



Cutting wheel

For narrow trenches and targeted slots in rock, concrete or asphalt. Available for ER 50 – ER 3000¹.

Special heads



Brush head

For cleaning surfaces such as steel plates, concrete walls and shotcrete walls. Available for ER 40 – ER 650.



Profiling head

For a better surface finish such as for tunnel lining or diaphragm walls. Available for ER 250 – ER 3000.



Wood cutting head

For wood and tree stump grinding. Available for ER 250 – ER 1500.



Mixing head

For soil mixing and conditioning in soft to medium hard grounds. Available for ER 600 – ER 2000.



High production head

For soft rock mineral excavation. Available for ER 650 – ER 5500.



Diggin' ditches

Axial Drum Cutters are designed for narrow trenching, pile head removal and gutter cleaning.





Robust housing for higher uptime

Adoptable **high torque radial piston motor** for higher productivity

Strong and **lubrication-free bearing system** for minimum downtime

Large variety of cutting heads for various applications available


Cutter head can be replaced by auger for soft rock drilling



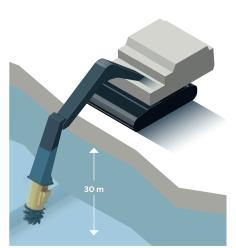
ER-L range		ER 100L	ER 250L	ER 400L	ER 450L	ER 600L
Carrier weight class ¹	t	3-8	8-15	12-17	12-17	15-22
Service weight ²	kg	250	410	440	450	660
Product weight ³	kg	210	340	365	375	580
Nominal power	kW	30	45	65	65	65
A	mm	810	1,130	1,130	1,160	1,340
В	mm	310	355	355	380	550
С	mm	370	400	400	450	535
Rotational speed	rpm	110	90	80	80	80
Optimum oil flow ⁴	l/min	52-62	60-85	120-150	120-150	120-150
Max. torque ⁵	kNm	3.12	5.2	10.4	10.4	10.4
Max. cutting force ⁵	kN	16.9	26.0	52.0	46.2	38.9
Pick shaft diameter	mm	20	20	20	22	22
Number of picks	pcs	32	40	40	30	42
Max. oil flow ⁶	l/min	90	100	170	170	170
Max. operating pressure	bar	350	350	350	350	350

¹ Weights apply to standard carriers only. Any variances must be agreed with Epiroc and/or the carrier manufacturer prior to attachment.

² Attachment with standard picks & average-sized adapter plate ³ Various motor variants available per model ⁴ at 350 bar ⁵ at 10 bar







Can be used up to 30 meters underwater without additional installation or modification.






ER-L range		ERL 700	ERL 1100	ER 1500L	ER 2000L
Carrier weight class ¹	t	15-25	20-35	20-40	35-55
Service weight ²	kg	700	900	1,450	1,800
Product weight	kg	600	660	1,200	1,500
Nominal power	kW	70	120	120	160
A	mm	1,230	1,270	1,440	1,500
В	mm	390	430	590	600
С	mm	450	500	680	720
Rotational speed	rpm	75	75	75	65
Optimum oil flow ³	L/min	160	240-300	200-300	300-390
Max. torque ⁴	kNm	11.7	23.4	23.4	33.5
Max. cutting force ⁴	kN	52.0	93.6	68.8	93.0
Pick shaft diameter	mm	22	30	30	30
Number of picks	pcs	30	26	24	28
Max. oil flow ⁵	L/min	200	320	320	410
Max. operating pressure	bar	350	350	350	350

Weights apply to standard carriers only. Any variances must be agreed with Epiroc and/or the carrier manufacturer prior to attachment.
 Attachment with standard picks & average-sized adapter plate
 Various motor variants available per model
 4 at 350 bar
 at 10 bar

Know the drill

Based on our Drum Cutter technology, the auger drives are ideal for challenging soil and soft rock drilling operations.

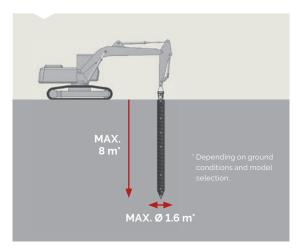




Soil Classifications⁵


Soil Classifications									
	1	Topsoil							
EBK-F	2	Liquid Soil							
	3	Soil easy to excavate							
EBK-RF	4	Soil medium hard to excavate							
de	4	Soil medium hard to excavate							
-	5	Soil hard to excavate							
EBK-R3	6	Rock easy to excavate & similar soil							
talk /	5	Soil hard to excavate							
	6	Rock easy to excavate & similar soil							
EBK-R3 HD	7	Rock hard to excavate (max. 60–80 MPa)							

Choice of drill bits for various ground conditions









ADU range		ADU 100	ADU 250	ADU 450	ADU 600	ERL 700	ERL 1100	ADU 1500	ADU 2000
Carrier weight class ¹	t	3-8	8-15	8-17	14-22	15-30	18-35	18-40	30-55
Service weight ²	kg	280	420	445	750	800	1,090	1,370	1,900
Product weight	kg	170	270	290	460	510	540	850	1,250
Nominal power	kW	30	45	65	65	70	120	120	160
A	mm	900	810	810	1,260	1,090	1,090	1,200	1,250
В	mm	300	350	360	350	400	400	600	660
H (hexagonal connector size)	mm	80	80	80	80/120/160	160	160	80/120/160	120/160
Rotational speed	rpm	50-110	40-80	40-80	40-80	50-90	50-70	50-70	30-60
Optimum oil flow ³	l/min	30-60	40-75	75-150	75-150	105-170	200-300	200-300	200-360
Max. torque ⁴	kNm	3.12	5.2	10.4	10.4	11.7	23.4	23.4	33.5
Max. oil flow	l/min	90	85	170	170	200	320	320	400
Max. operating pressure	bar	350	350	350	350	350	350	350	350
Drilling capabilities									
Max. recommended drilling depth	mm	3,500	5,000	5,000	6,000	6,000	7,000	7,000	8,000
Max. recommended drilling diameter (Soil class 1–3 5)	mm	400	500	800	900	1,000	1,500	1,500	1,600
Max. recommended drilling diameter (Soil class 4–5 5)	mm	300	400	600	700	900	1,200	1,200	1,500
Max. recommended drilling diameter (Soil class 6-7 5)	mm	-	300	500	500	600	900	900	1,100

Weights apply to standard carriers only. Any variances must be agreed with Epiroc and/or the carrier manufacturer prior to attachment.
 Attachment with average-sized adpater plate incl. hinge bracket ³ at 200 bar ⁴ at 350 bar ⁵ according to DIN 18300



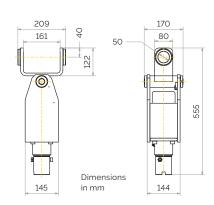
Posthole borer	LPHB-M	
Carrier weight class ³	t	1-3
Product weight	kg	31
Oil flow rate	l/min	20-60
Operating pressure	bar	100-140
Rotational speed	rpm	80-200
Maximum torque	Nm	450



 $^{^{\}rm 3}$ Weights apply to standard carriers only. Any variances must be agreed with Epiroc and/or the carrier manufacturer prior to attachment.

Augers	Diameter mm	Length mm	Weight kg
Auger	90	870	5.8
Auger	150	870	10.3
Auger	200	870	13.7
Auger	250	870	17.2
Auger	280	870	20.6
Auger	350	870	24.0
Extension rod	-	500	4.7







On solid ground

The Hydraulic Compactors are designed for effectively compacting soil in trenching, ground levelling, embankment construction, driving in posts, sheet piling and other formworks.




To improve force distribution and thus lessen the strain, the outward shock mounts are tilted 15°.

HC range		HC 150 ³	HC 350 ³	HC 450 ³	HC 850 ³	HC 1050 ³			
Static version Static version									
Carrier weight class ¹	t	1-3	3-8	4-9	9-20	20-40			
Service weight ²	kg	160	320	430	880	1,130			
Product weight	kg	140	286	400	828	1,044			
A	mm	486	623	622	764	786			
В	mm	295	475	610	710	864			
С	mm	721	846	929	1,272	1,364			
Rotating version									
Carrier weight class ¹	t	_	4-8	5-9	9-20	20-40			
Service weight ²	kg	-	440	550	1,055	1,400			
Product weight	kg	-	408	522	1,003	1,304			
Α	mm	_	913	912	1,054	1,088			
В	mm	_	475	610	710	864			
С	mm	-	846	929	1,272	1,364			
Static and rotating version									
Force	kN	14	23	36	73	105			
Number of revolutions	rpm	2,100	2,100	2,200	2,200	2,200			
Frequency	Hz	35	35	37	37	37			
Compaction coverage	m²	0.17	0.31	0.40	0.68	0.90			
Oil flow rate	l/min	30	57	76	114	151			
Max. operating pressure	bar	150	150	150	150	150			
Oil flow rate (rotation)	l/min	-	25	25	25	25			
Max. operating pressure (rotation)	bar	-	320	320	320	320			



The integrated **flow and** pressure control valve prevents overloading.



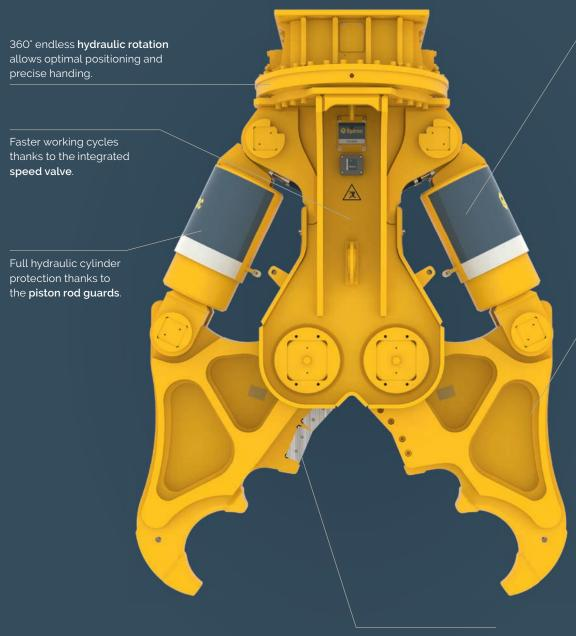


Our low-noise Hydraulic Compactors work quickly, are simple to operate and make positioning easy.

Weights apply to standard carriers only. Any variances must be agreed with Epiroc and/or the carrier manufacturer prior to attachment.
 Attachment with average-sized adapter plate
 Drainage line required

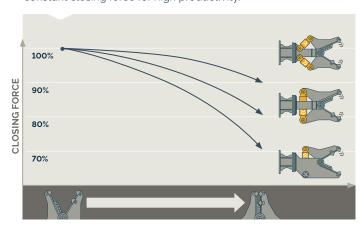
When the demand is high

Our Concrete Busters are perfectly designed for primary demolition of wide reinforced concrete structures.

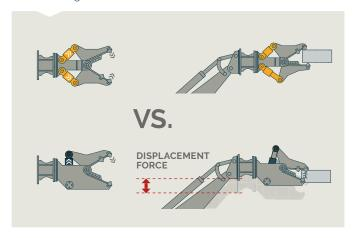


Cutting blades are both replaceable and reversible.

Two powerful hydraulic cylinders deliver virtually constant closing force for high productivity.

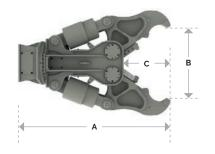


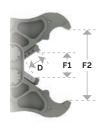
Two independently moving jaws eliminate displacement force, thus lowering stress levels.





The lightweight Concrete Busters are ideal for high reach deconstruction. Perfect for demolition sites in residential areas.






CB range		CB 350	CB 750	CB 950	CB 2500	CB 4500	CB 5500	CB 7500
Carrier weight class ¹	t	2-6	6-13	11-17	20-35	40-55	50-65	70-85
Service weight ²	kg	320	730	940	2,600	4,650	5,500	7,400
Product weight	kg	290	617	794	2,370	4,295	5,080	6,750
A	mm	907	1,374	1,700	2,260	2,650	2,950	3,300
В	mm	380	480	680	1,100	1,400	1,600	1,800
С	mm	219	269	324	750	810	1,060	1,120
D	mm	90	140	140	240	280	350	350
F1	t	199	236	312	360	400	690	960
F2	t	40	45	55	100	130	150	190
Cycle time (opening/closing) ³	sec	3.8/3.0	3.4/2.6	5.8/5.0	3.8/2.8	3.6/2.6	4.1/3.5	4.8/4.7
Oil flow rate (opening & closing)	l/min	50-90	90-180	90-180	250	300-400	350-450	550
Max. operating pressure (opening & closing)	bar	300	350	350	350	350	350	350
Oil flow rate (rotation)	l/min	5-10	20-25	20-25	35-50	50	50	50
Max. operating pressure (rotation)	bar	170	210	210	170	115	115	115

¹ Weights apply to standard carriers only. Any variances must be agreed with Epiroc and/or the carrier manufacturer prior to attachment.

² Attachment with average-sized adapter plate ³ With max. oil flow

Cutting edge


Our multi-purpose Combi Cutters with various jaw type options can be used flexibly in primary demolition and secondary reduction of concrete structures as well as cutting steel structures at demolition sites.



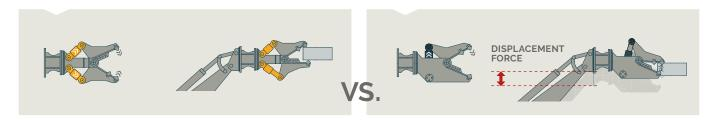
Two powerful hydraulic cylinders deliver virtually constant closing force for high productivity.

100% **CLOSING FORCE** 90% 80% 70%

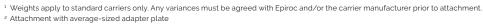
Our highly dependable and versatile Combi Cutters feature two powerful hydraulic cylinders for superior productivity.

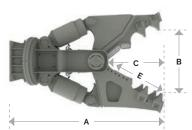


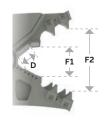
Two independently moving jaws eliminate displacement force, thus lowering stress levels.



CC range			CC 1600	CC 2300	CC 3100	CC 3700	CC 5000	CC 7000
Carrier weight	class ¹	t	13-23	20-30	25-40	30-50	45-65	58-85
Universal vers	ion (U)							
	Service weight ²	kg	1,625	2,290	3,130	3,720	5,300	7,100
ar l	Product weight	kg	1,454	2,080	2,860	3,420	4,850	6,450
1	Α	mm	1,862	2,159	2,341	2,420	2,960	3,100
-	В	mm	700	750	870	1,000	1,300	1,400
26	С	mm	490	660	700	765	1,090	1,150
	D	mm	350	350	350	525	525	525
) VERB	F1	t	197	257	430	510	620	830
	F2	t	57	70	104	126	155	180
Steel cutting v	ersion (S)							
	Service weight ²	kg	1,550	2,160	2,865	3,400	4,960	6,750
V	Product weight	kg	1,350	1,950	2,635	3,110	4,510	6,000
	A	mm	1,786	1,983	2,059	2,320	2,800	2,930
	В	mm	380	415	400	440	720	750
2	С	mm	385	485	465	625	865	900
1	D	mm	380	380	380	525	875	875
	F1	t	197	294	430	510	620	830
	F2	t	61	87	145	147	198	205
Pulverizer vers	sion (P)							'
	Service weight ²	kg	2,070	2,670	3,500	4,300	_	_
	Product weight	kg	1,870	2,460	3,265	3,975	_	_
W = 10 (9)	A	mm	1,887	2,110	2,265	2,390	_	_
ON	В	mm	830	747	832	960	_	_
0	С	mm	540	605	643	692	_	_
	D	mm	140	140	140	190	_	_
100	E	mm	630	720	765	852	_	_
0	F1	t	197	264	430	510	_	_
	F2	t	54	71	112	129	_	_
Universal (U), S	Steel cutting (S) & Pulveriz	er (P) versi	on					
Cycle time (ope	•	sec	1.3/1.3	1.7/1.6	3.1/2.9	3.0/2.8	3.7/3.2	3.7/3.7
Oil flow rate	<u> </u>	l/min	150-250	150-250	150-250	220-350	350-450	450-550
Max. operating	pressure	bar	350	350	350	350	350	350
Oil flow (rotatio		L/min	35-50	35-50	35-50	35-50	50	50
Max. operating pressure (rotation)		bar	170	170	170	170	115	115








Levelling the working field

The straight design of the Demolition Pulverizer makes it optimally suited for primary demolition and secondary reduction of non-reinforced and reinforced concrete structures.



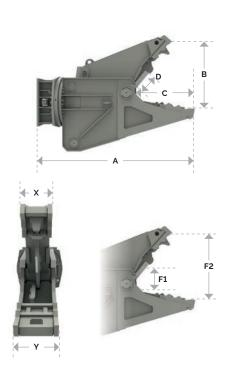




 $Long-term\ use\ is\ guaranteed\ by\ the\ extremely\ robust\ design\ of\ the\ Demolition\ Pulverizers.\ We ar\ parts\ are\ also$ easily replaced on-site.

DP range	DP 1820	DP 2000	DP 2800	
Carrier weight class ¹	t	15-22	18-27	25-35
Service weight ²	kg	1,820	2,250	2,990
Product weight	kg	1,650	2,050	2,780
A	mm	2,155	2,320	2,550
В	mm	746	780	965
С	mm	720	650	930
D	mm	190	190	350
X	mm	260	340	345
Υ	mm	400	460	480
F1	t	227	265	320
F2	t	71	85	100
Cycle time (opening/closing)	sec	1.8/1.6	1.9/2.0	2.2/1.9
Oil flow rate (opening & closing)	l/min	140-200	150-250	250-350
Max. operating pressure (opening & closing)	bar	350	350	350
Oil flow rate (rotation)	l/min	35-50	35-50	35-50
Max. operating pressure (rotation)	bar	170	170	170

Weights apply to standard carriers only. Any variances must be agreed with Epiroc and/or the carrier manufacturer prior to attachment.
 Attachment with average-sized adapter plate



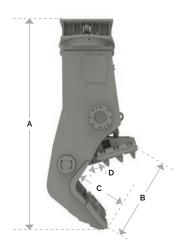






BP range		BP 1650	BP 2050	BP 3050	BP 4050
Static version					
Carrier weight class ¹	t	14-23	18-27	25-40	40-50
Service weight ²	kg	1,770	2,130	3,100	4,550
Product weight	kg	1,600	1,930	2,840	4,100
A	mm	2,100	2,240	2,645	2,980
В	mm	760	875	1,020	1,200
С	mm	550	610	650	800
D	mm	175	190	190	240
x	mm	400	430	590	680
Υ	mm	520	550	650	725
Rotating version					
Carrier weight class ¹	t	18-23	22-27	30-40	43-55
Service weight ²	kg	2,140	2,660	3,850	5,390
Product weight	kg	1,970	2,420	3,500	4,940
A	mm	2,520	2,630	2,990	3,395
В	mm	760	875	1,020	1,200
С	mm	550	610	650	800
D	mm	175	190	190	240
х	mm	400	430	590	680
Υ	mm	520	550	650	725
Static and rotating version					
F1	t	210	290	365	310
F2	t	74	90	115	131
Cycle time (opening/closing)	sec	2.0/1.9	2.9/2.5	2.9/2.7	3.1/3.3
Oil flow rate (opening & closing)	l/min	150-250	150-250	250-350	300-400
Max. operating pressure (opening & closing)	bar	350	350	350	350
Oil flow rate (rotation)	l/min	35-50	35-50	35-50	35-50
Max. operating pressure (rotation)	bar	170	170	170	170


Weights apply to standard carriers only. Any variances must be agreed with Epiroc and/or the carrier manufacturer prior to attachment.
 Attachment with average-sized adapter plate





Turn up the volume

Our Multi Grapples are ideal for loading and sorting various materials as well as demolishing wooden and masonry structures.



MG range		MG 100	MG 200	MG 300	MG 400	MG 500	MG 800	MG 1000
Carrier weight class ¹	t	0.7-1.2	1.2-3	2-5	4-8	5-9	10-16	12-20
Service weight (rotating version) ²	kg	85	180	295	475	495	925	1,200
Product weight (rotating version)	kg	70	160	270	404	430	802	1,016
Product weight (static version)	kg	-	_	_	375	400	675	906
A	mm	600	651	750	892	892	1,130	1,275
В	mm	580	841	1,157	1,480	1,585	1,747	1,900
С	mm	312	450	500	603	705	800	810
D	mm	-	-	-	755	755	842	991
F1	t	0.6	1.5	2.0	2.3	2.4	3.8	4.6
Loading volume	m ³	0.02	0.05	0.11	0.21	0.25	0.35	0.49
Oil flow rate (opening & closing)	l/min	15	25	35	40	35-50	70-100	85-120
Max. operating pressure (opening & closing)	bar	300	300	300	300	300	350	350
Oil flow rate (rotation)	l/min	3-5	5-10	5-10	10-15	10-15	20-25	20-25
Max. operating pressure (rotation)	bar	170	170	170	170	170	170	170





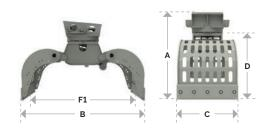
Our Multi Grapples handle any material with utmost precision. They deliver a steady grip and virtually constant closing force.

Cutting blades are both replaceable and reversible.

Optional **bolt-on side plates** for handling fine-grained material and debris (MG 400–1500).







MG range		MG 1500	MG 1800	MG 2300	MG 2700	MG 3000	MG 5000
Carrier weight class ¹	t	16-24	20-28	25-38	28-50	35-50	45-100
Service weight (rotating version) ²	kg	1,710	1,830	2,310	2,850	3,265	5,700
Product weight (rotating version)	kg	1,526	1,634	2,050	2,594	3,000	5,000
Product weight (static version)	kg	1,336	-	_	-	-	_
A	mm	1,478	1,478	1,448	1,651	1,800	2,000
В	mm	2,014	2,014	2,255	2,246	2,460	3,000
С	mm	1,030	1,210	1,210	1,220	1,500	1,500
D	mm	1,130	-	_	-	-	_
F1	t	6.8	6.8	8.0	9.0	9.0	13.0
Loading volume	m ³	0.73	0.86	0.88	0.92	1.30	1.60
Oil flow rate (opening & closing)	l/min	120-170	150-170	160-180	180-200	180-200	280-300
Max. operating pressure (opening & closing)	bar	350	350	350	350	350	350
Oil flow rate (rotation)	l/min	30-35	30-35	30-35	30-35	30-35	50-60
Max. operating pressure (rotation)	bar	170	170	170	170	210	210


 $^{^{1} \ \} Weights apply to standard carriers only. Any variances must be agreed with Epiroc and/or the carrier manufacturer prior to attachment.$

² Attachment with average-sized adapter plate

Cut to the chase

Steel Cutters are ideal for cutting steel structures at demolition sites or recycling metal girders, sheets and cables at scrap yards.



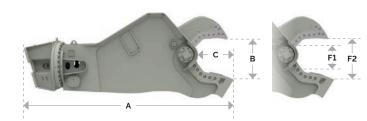




Boom-mounted 2nd member



Stick-mounted 3rd member



the optimally-shaped jaw cuts through steel easily, no matter the size.

SC range		SC 270	SC 600	SC 2500	SC 3600	SC 4500 ³	SC 6200 ³	SC 8300 ³
Carrier weight class – boom mounted ¹	t	2-4	4-6	16-30	20-38	25-55	30-55	45-65
Carrier weight class – stick mounted ¹	t	4-6	6-9	21-35	32-50	38-60	50-75	65-110
Static version								
Service weight ²	kg	-	-	2,550	3,830	4,480	6,460	8,310
Product weight	kg	-	_	2,300	3,390	4,037	5,780	7,500
A	mm	-	_	2,235	2,880	3,220	3,555	4,230
В	mm	-	_	445	607	750	782	947
С	mm	-	_	416	544	625	701	903
Rotating version								
Service weight ²	kg	380	650	2,750	4,030	4,880	6,860	9,060
Product weight	kg	340	570	2,500	3,590	4,440	6,180	8,250
A	mm	1,350	1,900	2,596	3,106	3,568	3,903	4,730
В	mm	195	290	445	607	750	782	947
С	mm	200	290	416	544	625	701	903
Static and rotating version								
F1	t	102	138	532	664	813	955	1,338
F2	t	36	46	130	156	168	201	242
Cycle time (opening/closing)	sec	2.0/2.8	1.8/2.4	2.9/3.1	2.8/2.2	3.6/2.9	5.3/3.5	4.9/3.2
Oil flow rate (opening & closing)	l/min	100	120	240	450	450	450	750
Max. operating pressure (opening & closing)	bar	250	300	350	350	350	350	350
Oil flow rate (rotation)	l/min	15	20	50	50	50	50	50
Max. operating pressure (rotation)	bar	100	100	170	170	170	170	170

 $^{^{1} \ \} Weights apply to standard carriers only. Any variances must be agreed with Epiroc and/or the carrier manufacturer prior to attachment.$

² Attachment with average-sized adapter plate ³ Drainage line required

Waste no time

Hydro Magnets are the best way to pick up valuable scrap metal on-site and turn it into profit. They also protect the workforce and equipment by keeping the ground clear and safe.



Magnetization can be operated either hydraulically or electrically by radio remote control.

Integrated **LED status display** allows constant monitoring of the operating conditions.

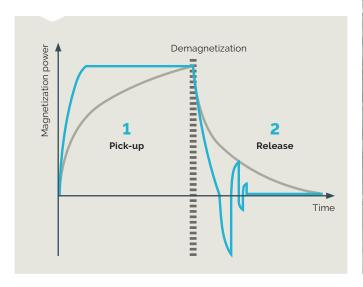


Fixed magnet plate for demolition and construction sites and movable magnet plate with chain connector for mass loading at scrap yards.





Built-in **generator with advanced control technology** provides faster material pick-up by a quick magnetization with impulse excitation and material release by automatic demagnetization with counter voltage and sequence pulsation.





Easy installation makes the Hydro Magnets ideal for demolition sites, scrap yards and recycling facilities.

HM range		HM 1500 ³	HM 2000 ³
Carrier weight class ¹	t	12-30	15-45
Service weight ²	kg	1,550	2,000
Product weight	kg	1,360	1,650
A (Fixed/movable version)	mm	1,025/1,580	1,050/1,605
В	mm	280	305
С	mm	1,060	1,250
Generator power	kW	13	13
Magnet power	kW	6	9
Tearing force	t	11.5	15.0
Maximum load	t	5.8	7.5
Oil flow rate (generator activation)	l/min	90-250	90-250
Max. operating pressure (generator activation)	bar	350	350
Oil flow rate (magnet plate activation)	l/min	20	20
Max. operating pressure (magnet plate activation)	bar	50	50



¹ Weights apply to standard carriers only. Any variances must be agreed with Epiroc and/or the carrier manufacturer prior to attachment.

² Attachment with average-sized adapter plate


³ Drainage line required

A crush at work

Our Bucket Crushers make easy work of concrete debris, rubble, masonry, asphalt, natural stone and rock by crushing the material on site.

The internal timing belt transmission, driven by two powerful hydraulic motors, has a narrower design and enables a reversible running direction to remove jammed material.

Quick grain size adjustment without special tools thanks to an intuitive system.







BC 2100Grain sizes 20/40/60/90 mm



BC 2500/BC 3700/BC 5300 Grain sizes 20/45/70/95/125/150 mm

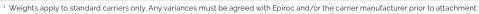




Our Bucket Crushers combine low maintenance and high performance. On-site crushing also means less transportation and dumpsite costs.

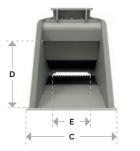
Crushing jaw plates can be easily replaced on-site.

BC range		BC 2100 ³	BC 2500 ³	BC 3700 ³	BC 5300 ³
Carrier weight class ¹	t	18-28	22-30	28-38	35-54
Service weight ²	kg	2,250	2,870	4,290	6,050
Product weight	kg	2,120	2,670	4,000	5,700
A	mm	2,046	2,465	2,575	2,829
В	mm	1,311	1,500	1,600	1,700
С	mm	930	900	1,076	1,285
D	mm	400	420	420	465
E	mm	730	730	900	1,100
Loading volume	m³	0.5	0.8	1.0	1.2
Oil flow rate	l/min	140-160	160-180	180-200	300
Max. operating pressure	bar	250	250	250	320



² Attachment with average-sized adapter plate ³ Drainage line required





Sort it out on-site


Sort and separate rocks, crushed concrete and recycling material with speed and precision using our high-performance Bucket Screeners.


The internal timing belt transmission, driven by a powerful hydraulic motor, allows the use of a large main roller bearing and optimizes productivity.

The large hopper capacity enables maximum intake and thus a constant feeding with material.

Extra large dodecagonal baskets and hexagonal profile of the screening mesh enables efficient material screening.

The use of $\ensuremath{\mathsf{special}}$ wear $\ensuremath{\mathsf{resistant}}$ steel guarantees highest durability even under the harshest conditions





Stackable screening baskets with different mesh sizes: 20/30/40/50/60 and 80 mm

BS range		BS 1600	BS 2200
Carrier weight class ¹	t	18-25	24-38
Service weight ²	kg	1,710	2,450
Product weight	kg	1,550	2,200
A	mm	2,500	2,800
В	mm	1,700	2,000
С	mm	1,610	1,890
D	mm	1,300	1,600
E	mm	1,230	1,425
Loading volume	m³	1.5	3
Oil flow rate	l/min	160-180	180-200
Max. operating pressure	bar	200	250

 $^{^1 \ \ \}text{Weights apply to standard carriers only. Any variances must be agreed with Epiroc and/or the carrier manufacturer}$



prior to attachment.

² Attachment with average-sized adapter plate

Our consumables and wear parts are the right choice when maximum output and low lifecycle cost are in focus of your daily work.



You can find our consumables catalog for hydraulic breakers here.



You can find our consumables catalog for silent deconstruction tools and drum cutters here.

- f facebook.com/epirocdemolition
- f facebook.com/epirocgroup
- **y** twitter.com/epirocgroup
- instagram.com/epirocgroup
- in linkedin.com/company/epiroc

United in performance. Inspired by innovation.

Performance unites us, innovation inspires us, and commitment drives us to keep moving forward. Count on Epiroc to deliver the solutions you need to succeed today and the technology to lead tomorrow.

epiroc.com

